READY TO RHYME 25 MATS INCLUDED



About this Resource...

This activity was designed to offer students a hands-on way to practice rhyming words. These work great for morning tubs, early finishers, small groups, or literacy centers.

There are 25 rhyming word mats and corresponding picture cards. Also included are 6 generic recording sheets. Rhyming mats and corresponding picture cards are numbered to help keep you organized.

The mats are divided by into four sets:

- CVC Words begins on page 5
- CVCe Words begins on page 25
- Short Vowels begins on page 35
- Long Vowels begins on page 45
- Recording Sheets begins on page 55

To prepare this activity print, laminate, and cut the activity mats, corresponding rhyming word cards, and "I Can" page. Print the recording sheet, if using.


Students will match the rhyming word picture card to the rhyming mat. To show their work students will write the rhyming matches on their paper





I Can...

I. Say the picture name and find the rhyming match on the mat.



2. Cover the mat with the rhyming picture card.



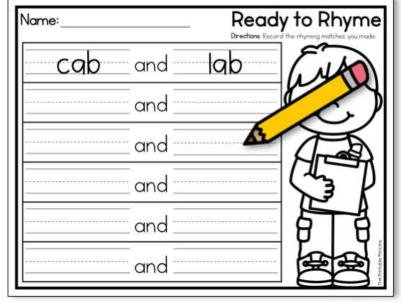
The Printable Princess

I Can...

I. Cover the mat with the rhyming picture card.



2. Record the rhyming match.



















The Printable Princess







pet




mix






pup





The Printable Princess



dice




ride




hike

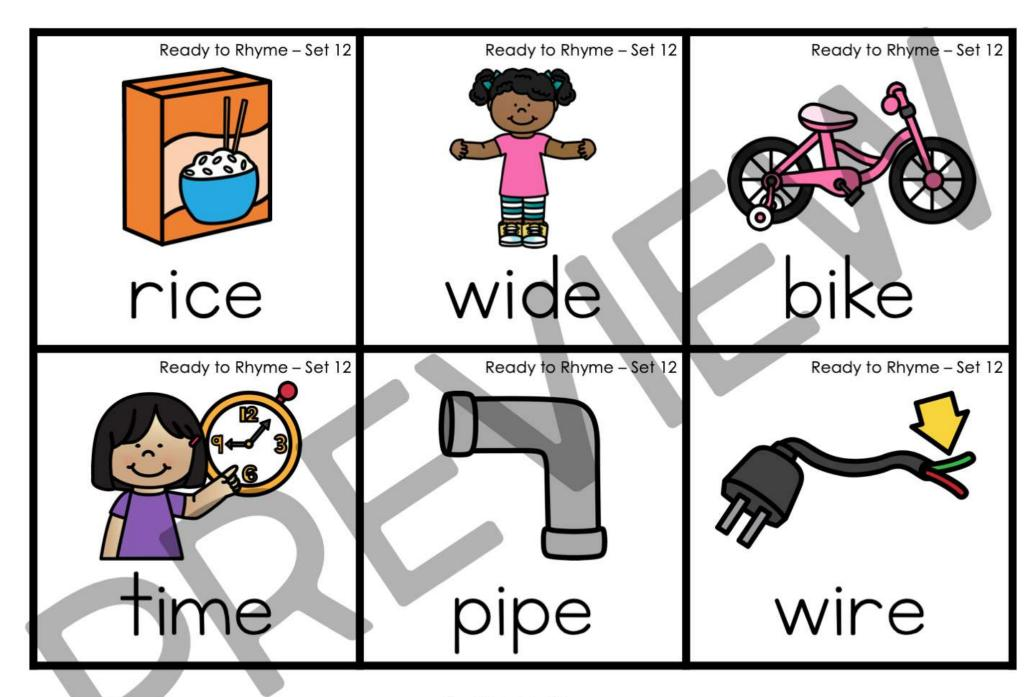




wipe



fire



The Printable Princess



rock

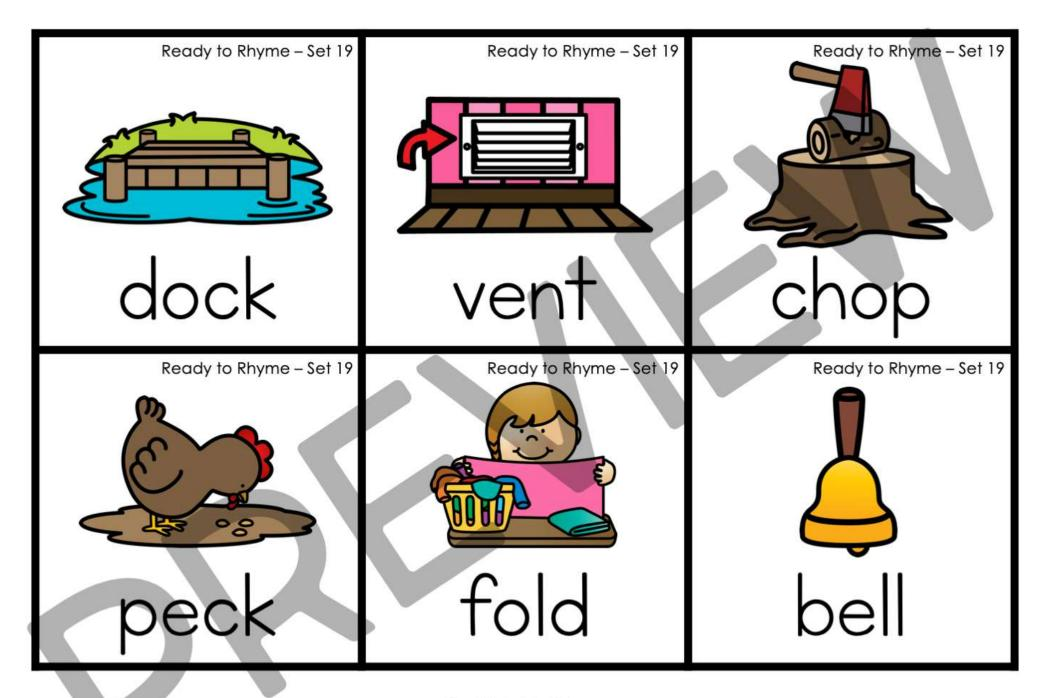












The Printable Princess

Name:		Ready to Rhyme Directions: Record the rhyming matches you made.
	and	
	and	The Printable Princess