MATCH AND COVER

Numbers II - 20




Table of Contents: Match and Cover (Numbers II - 20)

Activity Name	Pages
About this Packet	<u> </u>
Match and Cover: Numbers - Set I {Matching Numbers}	<u>5 - 18</u>
Match and Cover: Numbers - Set 2 {Matching Pictures}	<u>19 - 35</u>
No Prep Practice Pages	<u>36- 38</u>

About this packet...


This packet includes:

- 13 number matching mats
- 16 picture matching mats
- 3 no prep practice pages

To prepare this packet, just print the activity mats and laminate or slide in page protectors. Students will need red, yellow, green, and blue plastic linking cubes to complete this activity. You could also use math bears or any other color-coded manipulatives.

Students will read the number code on the right side of the activity mat. They will determine the number represented in each square. Using plastic manipulatives, they will refer to the color code to cover the matching pictures/numbers.


The follow up practice pages can be used as assessments or recording sheets if using this activity in a center.





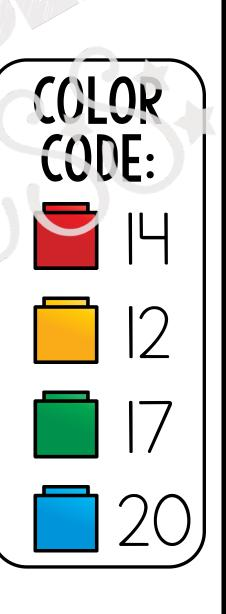
Match and Cover

Students will read the number code on the right side of the activity mat. Using color-coded plastic linking cubes, they will cover the matching pictures.



MATCH AND COMER

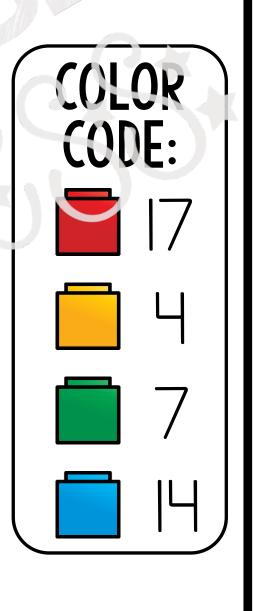
12	17	20		17	20
<u>I</u>	12			20	17
17	20	12		12	14
20	17	20	12	14	17
14	12	17	20	12	20



The Printable Princess

MATCH AND COMER


17	Ч	7			
工	4	17			4
	7	14	7	17	
7	14	17		14	7
	7	17	Ч	7	14



The Printable Princess

Match and Cover

Students will read the number code on the right side of the activity mat. They will determine the number represented by the pictures in each square. Using color-coded plastic linking cubes, they will cover the matching pictures.



MATCHAND

