BACK TO SCHOOL Mihi errser Preesie

Created by The Printable Princess







Directions for Activities:

These activities were designed to go with the mini erasers found in the dollar section. If you don't have mini erasers, you can use plastic math cubes or whatever you have in your classroom.


Roll. Say. Cover. Repeat.: Students will roll a dot cube, say the letter name in the corresponding column and cover it. They will roll the dot cube again and repeat. If they roll the same number again, they will say the next letter in the column and cover it. They will continue to play until all of the spaces have been covered.

Letters, Numbers, Shapes: Students will sort mini erasers by letters, numbers, and shapes.

Taco Bout Numbers: Students will identify the number on the mat and count out that many manipulatives and place them on the mat.

Pizza Parlor: Players will need a dot cube and 20 manipulatives (game pieces) to cover their board. Each player will need their own game mat. Before the game begins, players will place each of their 20 game pieces on their game mat, one per white circle. To decide which player begins the game, players will take turns rolling the dot cube once. The player who rolls the larger number goes first. **To Play:** Players will take turns rolling the dot cube and counting to determine the number they rolled. They will remove that many game pieces from their game board. Players will continue to take turns rolling and removing until a player removes all of their game pieces. To remove all of the game pieces, the player must roll the exact number needed. For example, if a player has two left on their game board, they must roll a two to win the game.








ROLL. SAY. COVER. REPEAT.

Uu	Сс	Bb	Pp	Yy	Ww
Zz	Mm	Hh	Ss	Bb	Nn
Ii		Xx	Vv	Aa	Qq
Сс	Rr	T+	Kk	00	Ee
Ff	Aa	Dd	Mm	Gg	Jj

The Printable Princess

Numbers	Shapes	
	Numbers 123	

Taco Bout Numbers






THANK YOU TO THE FOLLOWING...






Little Red's CLIP ART Gor sharing your talent!







Click on the pictures above for more hands on back to school activities!

TERMS OF USE

You May

- Make as many printed copies as you need for your own classroom and personal use.
- Purchase additional licenses for colleagues at a discounted rate by visiting your "My Purchases" tab on TpT.
- Save this file to your home or school computer.
- Share ONLY the cover page of this product on your blog, social media account, etc. with a link back to the product in my TpT shop.
- Thank you for respecting my work.

You May NOT

- Post <u>ANY</u> part of this document on <u>ANY</u>
 website, blog, shared clouds or drives, etc.
 (Including personal, classroom, or school
 websites)
- Share this item with other teachers, your team, or your school/district (either digitally in ANY way or by copying it via a copy machine or printer). Please direct them to this product on TpT.
- Sell this item or benefit financially in any way from this file.

Copyright The Printable Princess, Inc. All rights reserved. Permission is granted to make printed copies specifically for student or teacher use by the original purchaser/licensee only. Reproduction of any part of this product for any other purpose is strictly prohibited, which includes but is not limited to: sharing or distributing any part of this product by way of making printed copies, sharing or distributing any part of this product by posting it online (including personal or classroom websites). Posting any part of this product online is detectable and is in violation of The Digital Millennium Copyright Act (DMCA).



Just click the buttons above!

